THIS DRAWING CONTAINS PROPRIETARY INFORMATION WHICH IS THE CONFIDENTIAL PROPERTY OF DATA TRANSLATION, INC. IT SHALL NOT BE COPIED, REPRODUCED, DISCLOSED, PUBLISHED OR USED IN THE WHOLE OR IN PART WITHOUT THE EXPRESSED WRITTEN PERMISSION OF DATA TRANSLATION, INC.

REVISIONS

P/N	REV	DESCRIPTION	CHECKED	DATE	APPROVED
58	0	INITIAL RELEASE		5-22-17	

PCB DIMENSIONS AND HOLE LOCATIONS

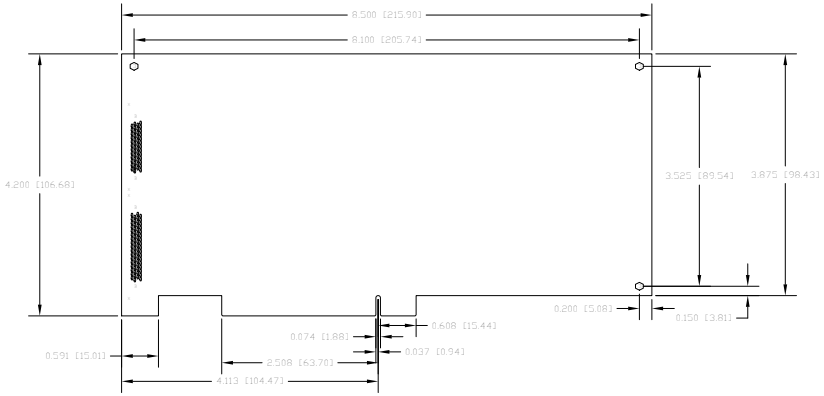

END VIEW

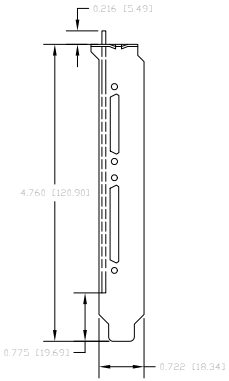

COMPONENT LOCATIONS

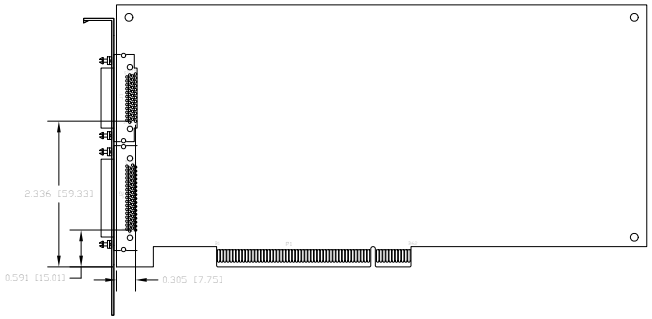

NOTES:

1. MATERIAL: .062 +/-.007 THICK, HR-370

MAXIMUM COMPONENT HEIGHT
COMPONENT SIDE = .270 (6.85)
SOLDER SIDE = .100 (2.54)

DRILL CHART: TOP to BOTTOM
ALL UNITS ARE IN MILS

FIGURE	SIZE	PLATED	QTY
·	10.0	PLATED	401
◆	13.0	PLATED	1665
◦	20.0	PLATED	33
⊕	26.0	PLATED	150
×	47.0	PLATED	4
○	69.0	NON-PLATED	4
⬡	125.0	NON-PLATED	3

COMPONENT CHART

REF DES	MANUFACTURER	MANUFACTURER P/N	DT P/N
J1	TE CONNECTIVITY	6658751-1	23827
J2	MOLEX	71430-0101	15889

PCB CHART

P/N	REV
22898	4

DO NOT SCALE DRAWING
REMOVE ALL BURRS AND SHARP EDGES

UNLESS OTHERWISE SPECIFIED DIMENSIONS ARE IN INCHES
TOLERANCES
.XX .010 .XXX .005 ANGLES ±0°

MATERIAL

FINISH

DRAWN	S.BORDEN	DATE 5-22-17
CHECKED		DATE
APPROVED		DATE
APPROVED		DATE

DATA TRANSLATION
MARLBORO MASSACHUSETTS 01752

TITLE
SALES DRAWING
DT3010/16/34

SIZE	DRAWING NO.	REV
D	XXXXX	0

SCALE: 1:1 SHEET 1 OF 1