THIS DRAWING CONTAINS PROPRIETARY INFORMATION WHICH IS THE CONFIDENTIAL PROPERTY OF DATA TRANSLATION, INC. IT SHALL NOT BE COPIED, REPRODUCED, DISCLOSED, PUBLISHED OR USED IN THE WHOLE OR IN PART WITHOUT THE EXPRESSED WRITTEN PERMISSION OF DATA TRANSLATION, INC.

REVISIONS					
DWN	LTR	DESCRIPTION	CHECKED	DATE	APPROVED
SB	0	INITIAL RELEASE		5-22-17	

PCB DIMENSIONS AND HOLE LOCATIONS

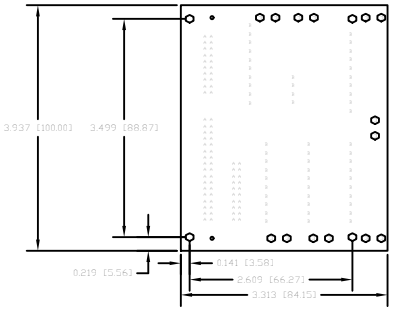

COMPONENT LOCATIONS

COMPONENT SIDE (TOP)

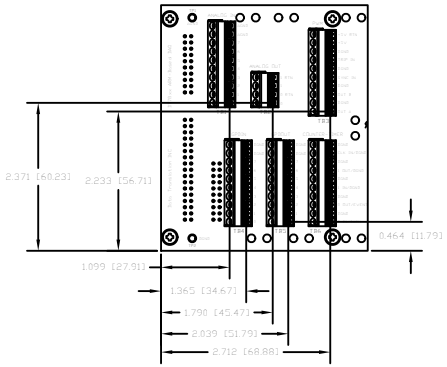

SOLDER SIDE (BOTTOM)

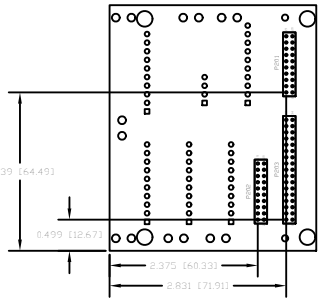

NOTES:
1. MATERIAL: .062 +/-.007 THICK, FR-370HR

MAXIMUM COMPONENT HEIGHT
COMPONENT SIDE = .390 [9.9]
SOLDER SIDE = .335 [8.5]

DRILL CHART: TOP to BOTTOM			
ALL UNITS ARE IN MILS			
FIGURE	SIZE	PLATED	QTY
A	40.0	PLATED	74
B	47.0	PLATED	54
●	63.0	PLATED	2
○	125.0	PLATED	4
○	125.0	NON-PLATED	14

COMPONENT CHART			
REF DES	MANUFACTURER	MANUFACTURER P/N	DT P/N
P201,202	SAMTEC	SSW-110-01-S-D-LL	26135
P203	SAMTEC	SSW-117-01-S-D-LL	22365
TB1,3-6	PHOENIX CONTACT	1989036	26145
TB2	PHOENIX CONTACT	1988972	26144

PCB CHART	
P/N	REV
26139	0

DO NOT SCALE DRAWING
REMOVE ALL BURRS AND SHARP EDGES

UNLESS OTHERWISE SPECIFIED DIMENSIONS ARE IN INCHES
TOLERANCES
.XX ±.01 .XXX ±.005 ANGLES ±1/2°

MATERIAL: SEE NOTE 1

NEXT ASSY
NEXT ASSY

DRAWN: S.BORDEN — DATE: 5-22-17
CHECKED — DATE
APPROVED — DATE
APPROVED — DATE
FINISH
USED ON
DO NOT SCALE

DATA TRANSLATION
MARLBORO MASSACHUSETTS 01752

TITLE: SALES DRAWING STP781X

SIZE: D — NO. IDENT. NO. — DRAWING NO.: XXXXX — REV: 0

SCALE: 1:1 — SHEET 1 OF 1